

OBL:HO:SEC:00:

BSE Limited
Corporate Relation Department
1st Floor, New Trading Ring
Rotunga BuildingPhiroze Jeejeebhoy Towers
Dalal Street,
Mumbai - 400 001

Stock Code - 530365

New Delhi: 27.01.2022

National Stock Exchange of India Ltd.

Exchange Plaza,

Plot No. C/1, G Block,

Bandra-Kurla Complex,

Bandra (E)

Mumbai-400 051

Stock Code: ORIENTBELL

SUB: <u>INVESTOR PRESENTATION FOR THE QUARTER & NINE MONTHS ENDED</u> 31.12.2021

Dear Sir/ Madam,

Please find enclosed herewith Investor Presentation of Orient Bell Ltd. highlighting the performance of the Company during the quarter & nine months ended 31st December, 2021.

Kindly take the same on record.

Yours faithfully,

For Orient Bell Limited

Yogesh Mendiratta

Company Secretary & Head - Legal

Encl: as above













Quarterly Update

Investor Presentation Q3FY22

Disclaimer

This presentation may contain certain forward-looking statements relating to Orient Bell Ltd. and its future business, development and economic performance. These statements include descriptions regarding the intent, belief or current expectations of the Company, its subsidiaries and associates and their respective directors and officers with respect to the results of operations and financial condition of the Company, subsidiary or associate, as the case may be.

Such forward-looking statements are not guarantees of future performance and are subject to known and unknown risks, uncertainties and assumptions that are difficult to predict. These risks and uncertainties include, but are not limited to (1) competitive pressures; (2) legislative and regulatory developments; (3) global, macroeconomic and political trends; (4) fluctuations in currency exchange rates and general financial market conditions; (5) delay or inability in obtaining approvals from authorities; (6) technical developments; (7) litigation; (8) adverse publicity and news coverage, which could cause actual development and results to differ materially from the statements made in this presentation.

Company assumes no obligation to update or alter forward-looking statements whether as a result of new information, future events or otherwise. Any forward-looking statements and projections made by third parties included in this presentation are not adopted by the Company and the Company is not responsible for such third party statements and projections.

This presentation has been prepared by the Company based on information and data which the Company considers reliable, but the Company makes no representation or warranty, express or implied, whatsoever, and no reliance shall be placed on, the truth, accuracy, completeness, fairness and reasonableness of the contents of this presentation. This presentation may not be all inclusive and may not contain all of the information that you may consider material. Any liability in respect of the contents of, or any omission from, this presentation is expressly excluded. This presentation and its contents are confidential and should not be distributed, published or reproduced, in whole or in part, or disclosed by recipients directly or indirectly to any other person.



OrientBell Limited – a leading manufacturer of tiles



44

Years in Ceramics Industry



3 State-of-the-art own Facilities 2 JV Facilities

■ Sikandrabad, UP - 14.1 MSM*

Hoskote, KAR - 4.8 MSM

■ Dora, GUJ - 2.4 MSM

■ Morbi, GUJ - 10.0 MSM



Million sqmt Annual Capacity (including JV)



Strong Balance sheet with

Zero Net Debt



Ceramic

- Vitrified
- Double Charge
- Cool Tile

Pavers

Germ Free Tile

SKUs

- Anti Static
- Big Slabs
- Scratch Free



276

Tile Boutiques (Experience Centre)



2000+

Business Partners




Business Environment – Q3FY22

- Domestic Demand
 - Resilient October but relatively milder November and December post price hikes amidst spiraling increase in gas and other input costs.
 - More stringent pollution curbs imposed in Delhi NCR from end October impacting construction activities in North.
 - Overall Q3 revenues higher y-o-y gains on both volumes and ASP
- Exports Non-availability of containers/higher ocean freights and closure of certain geographies post Covid resurgence impacted trade.
- New capacity additions, container freights and energy costs development hereon & sustenance of demand post the partial lockdowns imposed by states recently amidst the 3rd Covid wave holds cues for Q4.



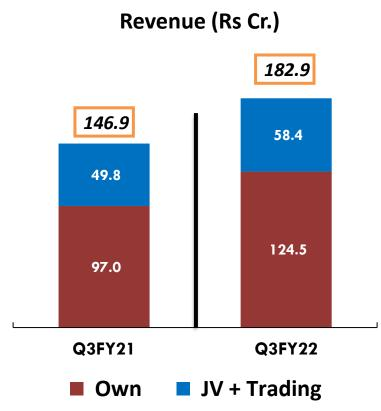
Q3FY22 – Revenue Development

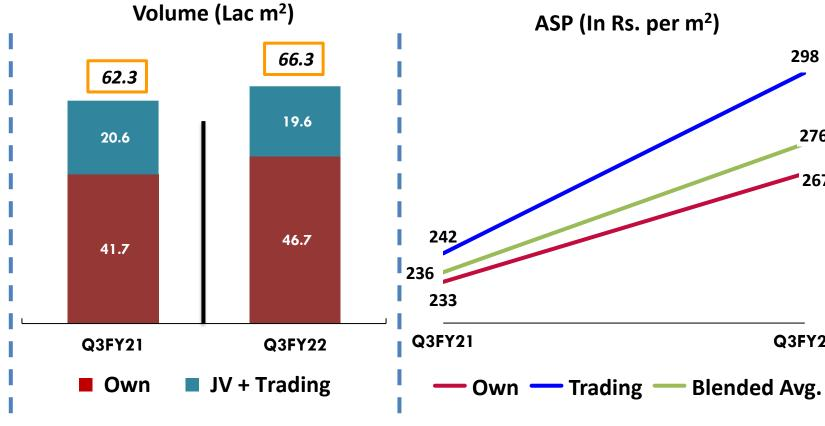












298

276

267

Q3FY22

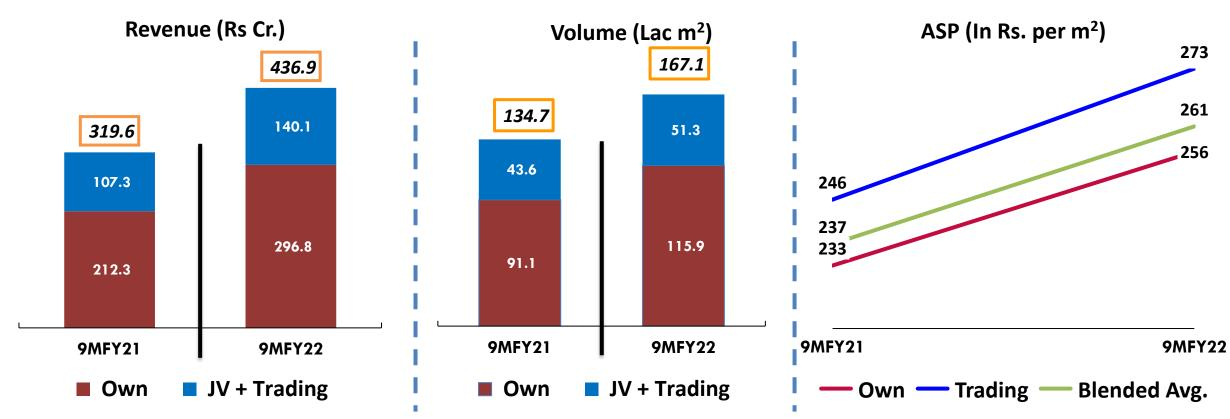
9MFY22 – Revenue Development











Operational Highlights of Q3FY22

Operation	idi inginigitti di QJI i ZZ
	■ Continued to invest on people – sales and manufacturing ramped up.
People	 Learning & Development – Training Man Hours crossed 4000 in 9MFY22.
	Zero major accidents.
	Continue Filling up portfolio gaps.
Product	 ~110 new SKUs launched in Q3FY22, found increasing acceptance with CPs.
	■ NPD contributed to 16% of Revenues in Q3.
	Continue to build and launch more digital campaigns.
Brand Building	■ Marketing Investments increased further: +50% vs. Q3FY21 and also increased sequentially by ~30%.
Sales	■ ASP higher by 17% y-o-y — 1/4 th due to better product profile and balance due to price increase.
	 Vitrified ratio improved by 4% vs LY Q3.
	■ 27 net OBTB's added. Total Active Count is now 276.
	■ Ashwamedha Project 3.0 – 112 CPs added/revived.
Manufacturing	■ Capacity Utilization +91%.
	 Modernization of MP-1 Wall plant (adding 0.7 MSM capacity p.a.) completed within Q3FY22.
	■ Projects for Debottlenecking of MF-4 (adding 0.7 MSM capacity p.a.) – expected completion Q1FY23.
	■ New Projects announced in Oct-21 also on track : Conversion of Dora plant from Ceramic to Vitrified
	Floor (expected to be completed by Q1FY23) and Upgradation of Line-1 at Hoskote Plant (expected to be
	completed by Q3FY23) – combined incremental volume potential of ~3MSM p.a.

Ashwamedha – CP addition project
NPD (New Products): SKU's Launched during last 4 Qtrs.

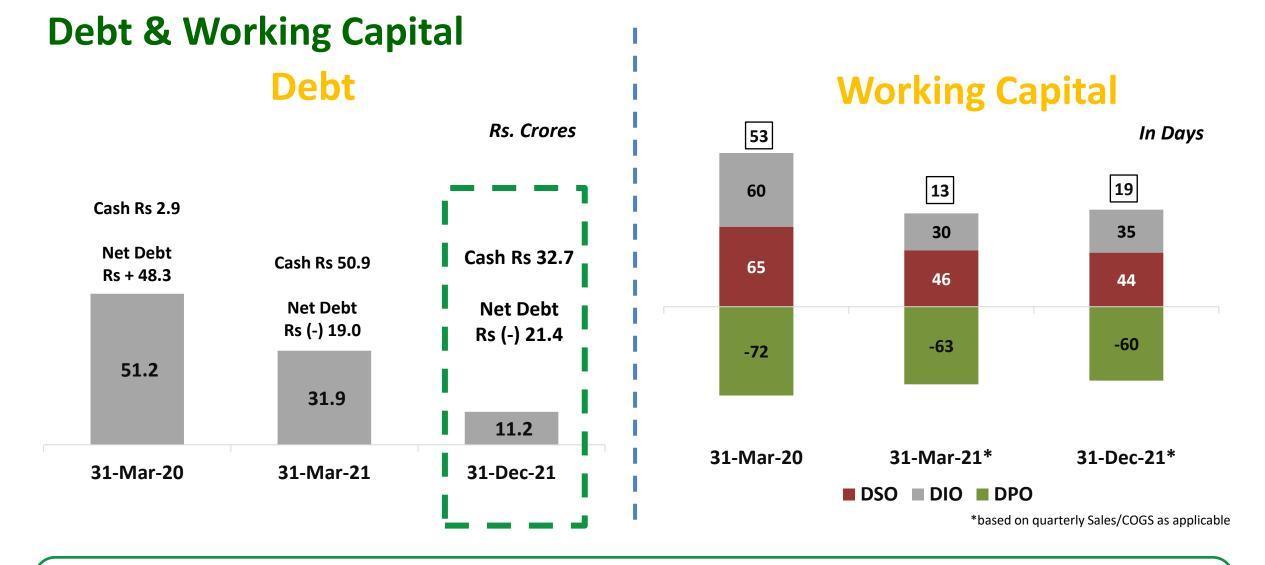


Consolidated Abridged Income statement

(Do Croro)	Quarter Ended			9M Ended		
(Rs. Crore)	Q3FY21	Q3FY22	Y-o-Y	9MFY21	9MFY22	Y-o-Y
Revenue from Operations	147.9	184.0	24.4%	321.0	438.4	36.6%
Other Income	0.5	1.0	107.5%	4.0	2.3	-41.7%
Operating Expenses	132.6	165.0	24.4%	307.5	408.6	32.9%
EBITDA	15.7	19.9	26.8%	17.5	32.1	83.4%
EBITDA Margin%	10.6%	10.8%	0.2%	5.5%	7.3%	1.9%
Depreciation and Amortisation	5.1	5.7	12.7%	15.2	15.1	-1.0%
EBIT	10.6	14.2	33.6%	2.3	17.0	646.4%
Interest and Financial Charges	1.2	0.7	-43.3%	4.5	3.0	-34.5%
Share of profit/(loss) of Associates	0.4	0.5	9.9%	0.4	0.8	102.6%
Profit Before Tax(PBT)	9.8	14.0	42.2%	-1.8	14.9	915.4%
PBT Margin %	6.6%	7.6%	1.0%	-0.6%	3.4%	4.0%
Tax Expenses	2.3	1.9	-18%	-1.3	-0.8	37.5%
Profit After Tax(PAT)	7.5	12.1	60.7%	-0.6	15.7	2818.2%
PAT Margin %	5.1%	6.6%	1.5%	-0.2%	3.6%	3.8%

- Revenue increase led by New Products, Improved Product Mix, ASP increase, Channel Expansion and OBTB additions: Q3FY22 +25% y-o-y; 9MFY22 +37% y-o-y
- Despite rising Energy and other Costs, consistent improvement in consumption KPI's and operating leverage led to improved profitability margins vs. LY





- Cash Conversion cycle continues to be < 20 days.
- Debt reduction continued during 9MFY22 despite increased strategic investments towards capex and branding we also continued to remain "NET CASH POSITIVE".



Build Brand Awareness and Digital Preference





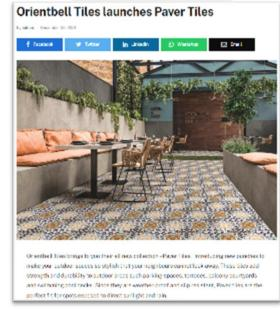


Meet consumers where they are with content that they can engage with. Continued our highly efficient digital outreach to connect with key focused groups.













NPDs

COMMERCIAL DESIGN

Orientbell Tiles launches Inspire Art Collection – Glazed Vitrified Tiles Decor Collection



By Staff Writer | October 29, 2021 SHARE







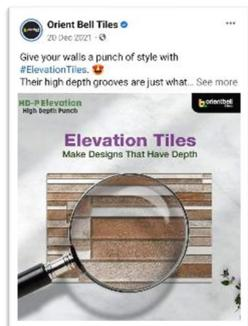
Inspire Art by Orientbell Tiles is the latest tile range launched as an organic extension of their INSPIRE Series of glazed vitrified tiles. Inspired by nature and crafted for flooring greatness, this collection hosts a range of tiles inspired by Moroccan Art, Floral Designs, Geometric Patterns, the art of Rangoli and much more.

This new collection is available in both matte and glossy finishes for an ultra-sophisticated look. Crafted using a matching base tile. The tiles have been designed to make any wall standout, giving your home a stunning revamped look in the process. The collection features a muted yet rich combination of colors – beige, brown and white, and white adorned with a Gloss-like finish that can be used in your décor for feature walls, kitchen splash backs, pattern floor tiles or even mosaics and riveting monochromatic patterns. They also boast interesting, geometric patterns and beautiful handmade encaustic décor tiles that can be used in any interior or exterior wall

https://www.commercialdesignindia.com/uncategorized/10025orientbell-tiles-launches-inspire-art-collection-glazed-vitrified-tilesdecor-collection

https://interiorsndecor.com/2021/12/22/orientbell-tiles-launches-pavertiles/









Recognition of our People Practices







Safety and well being of employees is our No. 1 priority



Historical Financial performance



Historical consolidated profit & loss statement

(Rs. Crores)

Header	FY19	FY20	FY21
Revenue from operation	571.1	492.3	502.5
Other Income	1.9	5.3	1.9
Cost of Goods Sold	256.7	236.3	238.9
Employee Benefit Expense	75.7	73.6	79.2
Other Expenses	201.8	156.4	149.2
Total Operating Expenses	534.1	466.2	467.3
EBITDA	39.0	31.3	37.0
EBITDA margin	6.8%	6.4%	7.4%
Interest	8.7	8.1	5.7
Depreciation	16.5	20.6	20.6
Share of profit/(loss) of Associates	0.4	0.3	0.7
Exceptional Item	-	-	-
PBT	14.1	2.9	11.4
Tax Expenses (Credits)	4.8	-4.2	3.8
PAT	9.3	7.1	7.7
PAT Margin	1.6%	1.4%	1.5%



Consolidated balance sheet

Header	Mar'19	Mar'20	Mar'21
Share Capital	14.2	14.3	14.4
Reserves	218.3	225.3	234.9
Shareholders' Funds	232.6	239.6	249.3
Long Term Borrowings	45.1	33.4	24.4
Lease Liabilities	-	7.9	6.1
Other Long Term Financial liabilities	10.4	10.5	11.2
Deferred Tax Liabilities	27.2	22.0	21.3
Long Term Provisions	2.4	1.5	1.8
Total Non-Current Liabilities	85.1	75.2	64.8
Trade Payables	70.9	77.3	97.2
Lease Liabilities	-	2.2	1.9
Other Current Liabilities	26.6	19.4	20.2
Short Term Provisions	0.6	0.4	1.1
Short Term Borrowings	43.0	6.0	-
Total Current Liabilities	141.0	105.3	120.3
Total Liabilities	458.7	420.2	434.4

Header	Mar'19	Mar'20	Mar'21
Fixed Assets incl. CWIP	239.8	225.5	201.1
Right-of-use assets	-	7.9	6.0
Non-Current Investments	6.7	7.0	7.6
Other Non Current Assets	4.1	4.0	6.0
Total Non-Current Assets	250.6	244.4	220.7
Inventories	85.5	80.6	60.2
Trade Receivables	116.2	86.9	92.6
Cash and Bank	3.5	3.0	51.0
Other Current Assets	2.9	5.3	9.9
Total Current Assets	208.1	175.8	213.7
Total Assets	458.7	420.2	434.4



Thank You

Orient Bell Limited

Mr. Himanshu Jindal – CFO

Mr. Ashish Kapur – AGM Treasury, Investor Relations & Corporate Finance

+91-11-4711-9100 (B)

investor@orientbell.com

www.orientbell.com



Pareto Capital (Investor Relations)

Ms. Pooja Dokania pooja.dokania@paretocapital.in

Mr. Rishav Das rishav.das@paretocapital.in



