

OBL:HO:SEC:00:

BSE Limited Corporate Relation Department 1st Floor, New Trading Ring Rotunga BuildingPhiroze Jeejeebhoy Towers Dalal Street, Mumbai - 400 001 New Delhi : 26.07.2021

National Stock Exchange of India Ltd. Exchange Plaza, Plot No. C/1, G Block, Bandra-Kurla Complex, Bandra (E) Mumbai-400 051

Stock Code: ORIENTBELL

SUB: INVESTOR PRESENTATION FOR THE QUARTER ENDED 30.06.2021.

Dear Sir/ Madam,

Stock Code - 530365

Please find enclosed herewith Investor Presentation of Orient Bell Ltd. highlighting the performance of the Company during the quarter ended on 30th June, 2021.

Kindly take the same on record.

Yours faithfully,

for Orient Bell Limited LL

Yogesh Mendiratta Company Secretary & Head - Legal

Encl: as above

Orient Bell Limited

CORPORATE OFFICE: Iris House, 16 Business Centre, Nangal Raya, New Delhi – 110 046, India. Tel.: +91 11 4711 9100

REGD. OFFICE : 8 Industrial Area, Sikandrabad - 203 205 (U.P.) India. Tel.: +91 5735 222 203 / 222 / 424, +91 81910 04575 / 76, Fax: +91 5735 222 642

E-mail:customercare@orientbell.com, Website: www.orientbell.com

CIN: L14101UP1977PLC021546





Quarterly Update

Investor Presentation Q1FY22

Disclaimer

This presentation may contain certain forward-looking statements relating to Orient Bell Ltd. and its future business, development and economic performance. These statements include descriptions regarding the intent, belief or current expectations of the Company, its subsidiaries and associates and their respective directors and officers with respect to the results of operations and financial condition of the Company, subsidiary or associate, as the case may be.

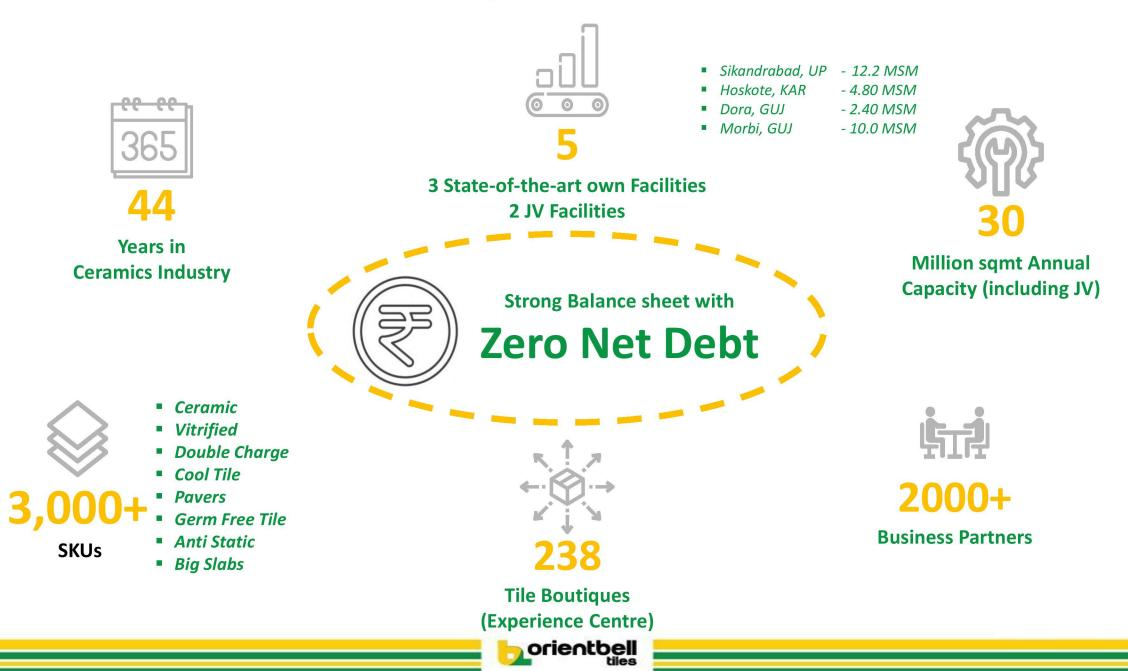
Such forward-looking statements are not guarantees of future performance and are subject to known and unknown risks, uncertainties and assumptions that are difficult to predict. These risks and uncertainties include, but are not limited to (1) competitive pressures; (2) legislative and regulatory developments; (3) global, macroeconomic and political trends; (4) fluctuations in currency exchange rates and general financial market conditions; (5) delay or inability in obtaining approvals from authorities; (6) technical developments; (7) litigation; (8) adverse publicity and news coverage, which could cause actual development and results to differ materially from the statements made in this presentation.

Company assumes no obligation to update or alter forward-looking statements whether as a result of new information, future events or otherwise. Any forward-looking statements and projections made by third parties included in this presentation are not adopted by the Company and the Company is not responsible for such third party statements and projections.

This presentation has been prepared by the Company based on information and data which the Company considers reliable, but the Company makes no representation or warranty, express or implied, whatsoever, and no reliance shall be placed on, the truth, accuracy, completeness, fairness and reasonableness of the contents of this presentation. This presentation may not be all inclusive and may not contain all of the information that you may consider material. Any liability in respect of the contents of, or any omission from, this presentation is expressly excluded. This presentation and its contents are confidential and should not be distributed, published or reproduced, in whole or in part, or disclosed by recipients directly or indirectly to any other person.



OrientBell Limited – a leading manufacturer of tiles

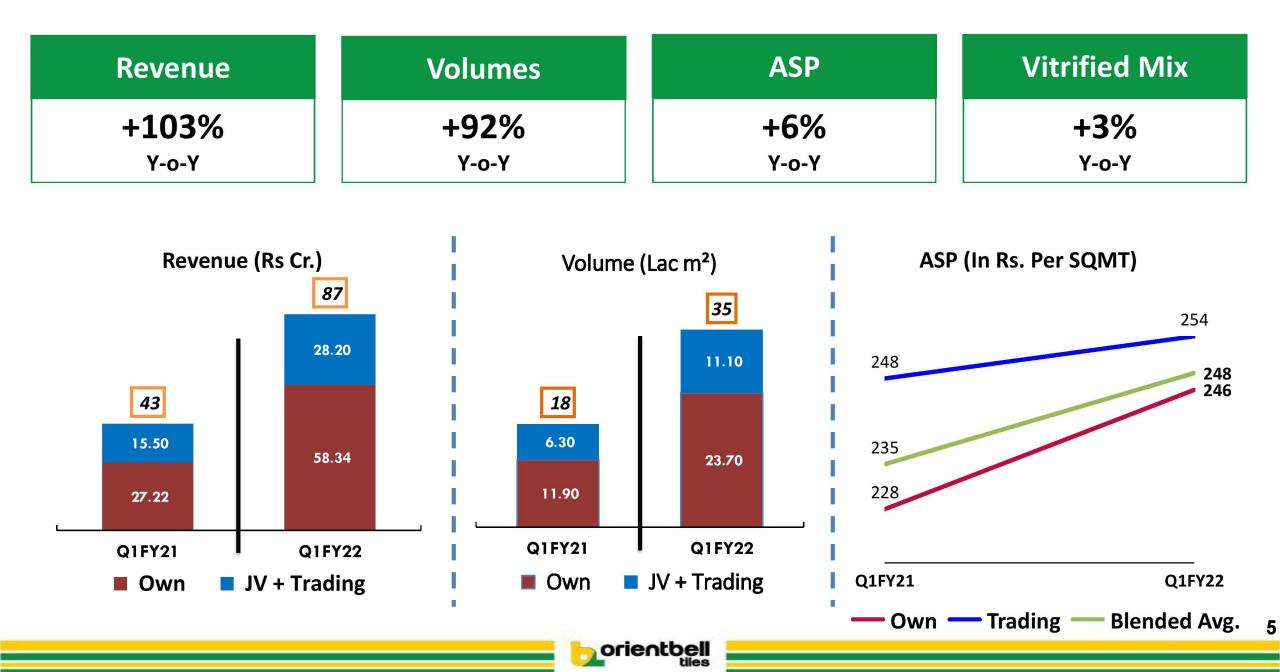


3

Business Environment – Q1FY22

- Covid Resurgence in April impacted demand.
- Second Wave far more severe as numbers transitioned to names employees and business partners impacted either directly or indirectly.
- Partial/Full Curfew and/or Lockdowns imposed by States added complexity production and cost decisions were no longer binary.
- Safety, Continuous Engagements with Business Partners and Employees, Cost Control and Cash Flow management – again took the center stage.
- No respite to inflationary pressures on input costs front (primarily gas prices) during Q1.
- Demand gaining traction post Unlock.

Q1FY22 – Revenue Development



Operational Highlights of Q1FY22 ... 1 of 2

People	 Continued to invest on the people front, 43 Joining in Q1. 1st Ever Digital Sales Conference attended by 200+ employees across 19 locations. Strengthen L&D, 26 new modules added to the e-learning platform. 6 Quick Look training sessions, including one each in Tamil & Malayalam. Zero major accidents.
Product	 Identifying and filling up profitable portfolio gaps – 800x2400 Big Slab Size Launched in Q1FY22. ~135 new SKUs launched in Q1FY22, found increasing acceptance with CPs, and improved product availability. 2 New Product Category Heads added to the team to strengthen the NPD drive. Front-line sales force incentives, Display efforts, Marketing Efforts ensured wide distribution.
Brand Building	 Allocations towards Marketing Investments increased – from 1.6% of topline last year to 2.2% in Q1FY22



Operational Highlights of Q1FY22 ... 2 of 2

Sales	 Prices increased by 6% y-o-y and also sequentially by 2% to support margins. Vitrified ratio improved from 40% to 43% in Q1FY22 over last Q1FY21 High Value Product (HVP) Mix also at 43% vs. 41% last year. Building focus on Architect & Influencer segments with 8 new OBTB's additions during Q1FY22, Total Count as on 30th June - 238; Displays in existing OBTB refreshed as well.
	 Ashwamedha# Project 3.0 – 68 CP's added/revived during Q1FY22.
	 Production increased by 5X during Q1FY22 Vs Q1FY21 – FG inventory on 30-June-21 at the same level as 31-Mar-21. While temporary shutdowns were taken during Q1 to re-align Production with Sales, most of the lines are operational now and running at ~100% Capacity Utilization at OBL. Update on the On-Going Capex Projects :
Manufacturing	 Phase 2 of MF-2 Floor Plant at Sikandrabad (1 MSM Capacity) completed within timelines. Modernization of MP-1 Wall plant (additional 0.7 MSM capacity) underway and is expected to be completed by mid-FY22.
	 New Capex Project Approved : Debottlenecking of MF-4 GVT Floor plant at Sikandrabad approved by Board on 26-July-21 - total capex <rs. 11="" capacity="" crores="" from<br="" increasing="">3.3 MSM to 4.0 MSM (additional 0.7 MSM Capacity) from Q1FY23.</rs.>

#Ashwamedha – CP addition project




Consolidated Abridged Income statement

(De Crere)	Quarter Ended		
(Rs. Crore)	Q1 FY21	Q1 FY22	Y-o-Y
Revenue from Operations	42.7	86.7	102.9%
Other Income	0.3	0.7	140.0%
Operating Expenses	51.8	91.1	75.9%
EBITDA	-8.8	-3.7	57.7%
EBITDA Margin%	-20.6%	-4.3%	16.3%
Depreciation and Amortisation	5.0	4.6	-7.5%
EBIT	-13.8	-8.4	-39.5%
Interest and Financial Charges	1.7	1.2	-33.7%
Share of profit/(loss) of Associates	-0.4	-0.1	75.9%
Profit Before Tax(PBT)	-15.9	-9.6	39.7%
PBT Margin %	-37.3%	-11.1%	26.2%
Tax Expenses	-4.5	-4.5	-1%
Profit After Tax(PAT)	-11.4	-5.1	-55.1%
PAT Margin %	-26.7%	-5.9%	20.8%

- Covid resurgence impacted volume offtake in Q1FY22.
- ASP increased not only a y-o-y basis by 6% but also sequentially over Q4FY21 by 2% supporting sustenance of gross margins despite increase in gas costs.
- Cash Fixed Costs optimized sequentially too however the larger medium to long term goals for Manufacturing, Marketing & People front were not compromised for short term gains.

Debt Development

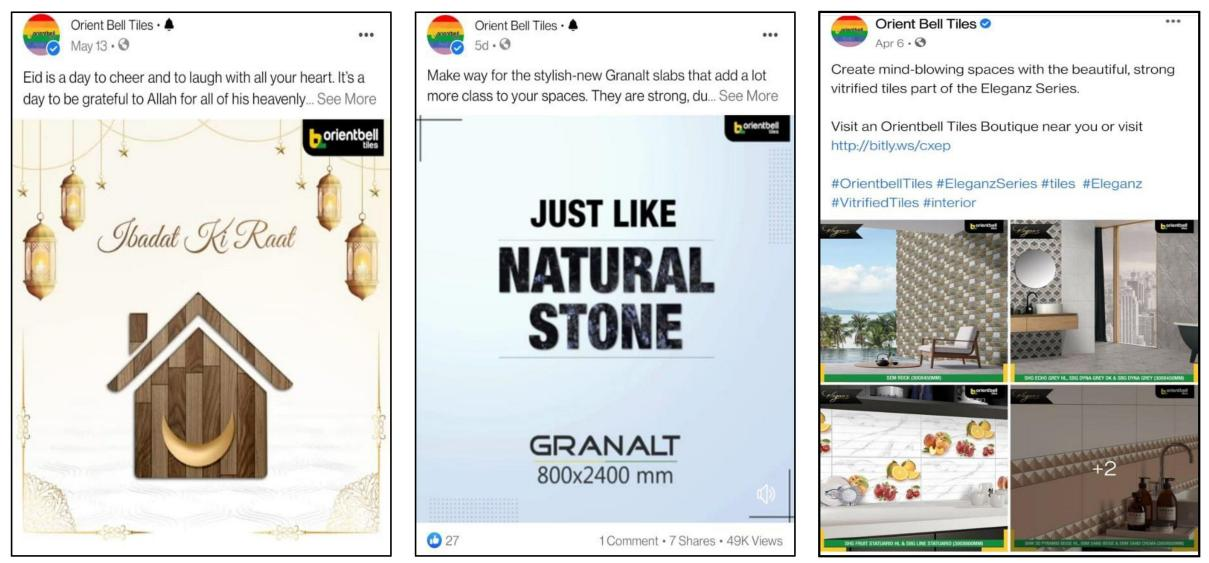
Rs. Crores



Long Term External Debt Long Term Related Party Debt Short Term Debt

OBL Continues "NET CASH POSITIVE" despite Covid resurgence

Build Brand Awareness and Preference



Consumers today spend more time on their mobiles than on TV. Our brand-building approach is to meet consumers where they are with content that they can engage with.

orientbell

10

NPD's: Granalt 800x2400

A convenient & affordable alternative to Granite & Marble slabs



Driving Excellence Across Functions

1st Runner-Up: Best Innovative Kaizen in Quality (Manufacturing_Large)



Our CHRO Awarded by World HRD Congress as "HR Super Achiever"



Historical Financial performance



Historical consolidated profit & loss statement

(Rs. Crores)	FY19	FY20	FY21
Revenue from operation	571.1	492.3	502.5
Other Income	1.9	5.3	1.9
Cost of Goods Sold	256.7	236.3	238.9
Employee Benefit Expense	75.7	73.6	79.2
Other Expenses	201.8	156.4	149.2
Total Operating Expenses	534.1	466.2	467.3
EBITDA	39.0	31.3	37.0
EBITDA margin	6.8%	6.4%	7.4%
Interest	8.7	8.1	5.7
Depreciation	16.5	20.6	20.6
Share of profit/(loss) of Associates	0.4	0.3	0.7
Exceptional Item	-	-	-
РВТ	14.1	2.9	11.4
Tax Expenses (Credits)	4.8	-4.2	3.8
PAT	9.3	7.1	7.7
PAT Margin	1.6%	1.4%	1.5%

Consolidated balance sheet

(Rs. Crores)	Mar'19	Mar'20	Mar'21
Share Capital	14.2	14.3	14.4
Reserves	218.3	225.3	234.9
Shareholders' Funds	232.6	239.6	249.3
Long Term Borrowings	45.1	33.4	24.4
Lease Liabilities	-	7.9	6.1
Other Long Term Financial liabilities	10.4	10.5	11.2
Deferred Tax Liabilities	27.2	22.0	21.3
Long Term Provisions	2.4	1.5	1.8
Total Non-Current Liabilities	85.1	75.2	64.8
Trade Payables	70.9	77.3	97.2
Lease Liabilities	-	2.2	1.9
Other Current Liabilities	26.6	19.4	20.2
Short Term Provisions	0.6	0.4	1.1
Short Term Borrowings	43.0	6.0	-
Total Current Liabilities	141.0	105.3	120.3
Total Liabilities	458.7	420.2	434.4

(Rs. Crores)	Mar'19	Mar'20	Mar'21
Fixed Assets incl. CWIP	239.8	225.5	201.1
Right-of-use assets	-	7.9	6.0
Non-Current Investments	6.7	7.0	7.6
Other Non Current Assets	4.1	4.0	6.0
Total Non-Current Assets	250.6	244.4	220.7
Inventories	85.5	80.6	60.2
Trade Receivables	116.2	86.9	92.6
Cash and Bank	3.5	3.0	51.0
Other Current Assets	2.9	5.3	9.9
Total Current Assets	208.1	175.8	213.7
Total Assets	458.7	420.2	434.4

Thank You

Orient Bell Limited

Mr. Himanshu Jindal – CFO

Mr. Ashish Kapur – AGM Treasury, Investor Relations & Corporate Finance

+91-11-4711-9100 (B)

investor@orientbell.com

www.orientbell.com



Pareto Capital (Investor Relations)

Ms. Pooja Dokania pooja.dokania@paretocapital.in

Mr. Rishav Das <u>rishav.das@paretocapital.in</u>



orientbell